Ares Glass Vessel Sink



Sink Dimensions

Dimensions: Ø16 1/2" x 5 1/2"

Features

- Solid Tempered Glass
- Vessel Sink
- 12mm Thickness
- 1 3/4" Drain Hole Size
- Without Overflow

CODES/STANDARDS:

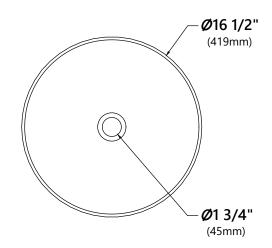
Product Certification

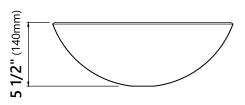
cUPC certified, MASS Approved, ADA compliant



Warranty

Kraus Limited Lifetime Warranty see website for details www.kraususa.com







PU-10

Pop Up Drain w/o Overflow

Pop Up Dimensions

Dimensions: 8 5/8" x Ø2 5/8"

Features

- Metal Construction
- Connection 1 1/4"
- Designed to Use w/ Above-Counter Vessel Sinks without overflow
- Fits Standard 1 3/4" Drain Opening

Available Colors

- Satin Nickel
- Gold
- Oil Rubbed Bronze
- Chrome
- Brushed Gold
- · Matte Black

CODES/STANDARDS:

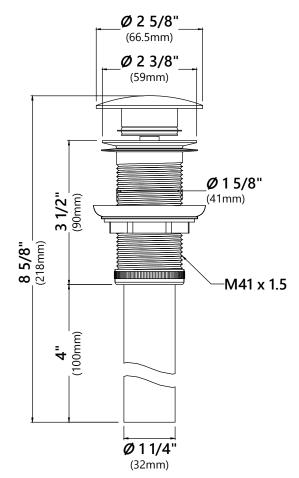
Product Certification

cUPC

Warranty

Kraus Limited Lifetime Warranty see website for details www.kraususa.com





MR-1

Mounting Ring



Mounting Ring Dimensions

Overall Dimensions: Ø3 1/8" x 3/8"

Features

- Brass Construction
- Designed to Use with Above Counter Vessel Sinks without Overflow
- Fits Standard Drain Assembly without Overflow

Available Finishes

- Chrome
- Gold
- Oil Rubbed Bronze
- Satin Nickel



Warranty

Kraus Limited Lifetime Warranty see website for details www.kraususa.com

